

Battery Charger/Simulator and DC Power Supply BCS Series



2 quadrant operation

The BCS6401 and BCS6402 battery charger/simulator and precision DC power supplies are optimized for testing batteries and battery-operated devices. Both models feature source/sink capabilities, a bipolar output, and variable output impedance to charge, discharge, or simulate batteries used in portable and wearable electronic devices.

The battery function can be set to charge, discharge, or simulator mode. In charge mode these instruments source power with configurable stop conditions. The output can be configured to provide electrical isolation from connected batteries preventing parasitic drain when charging is complete. In discharge mode, these instruments act as a load to sink power up to ISO W. These two modes are useful for battery charge-discharge cycle testing or evaluating charger circuits under load.

Device manufactures and design engineers are typically required to evaluate their products under a variety of battery conditions including different capacity and internal resistance levels. In simulator mode, the BCS Series offers control over these conditions with configurable capacity, voltage, and resistance (IR) points to evaluate device behavior under various simulated battery conditions.

This series also serves as a precision DC power supply with exceptional transient response times, high current readback resolution, and low ripple/noise characteristics due to its linear design. To handle rapid load changes, the fast output speed setting optimizes transient response time while minimizing overshoot and output recovery time. The single channel model delivers up to 150 W of output power while the dual channel model offers up to 45 W per channel or 90 W combined.

Model	BCS6401			BCS6402	
Channels	2			1	
		CHI	CH2		
Voltage	High	± 15 V	0 to 15 V	± 30 V	
	Low	± 9 V	0 to 9 V		
C 1/5 (C: 1)	High	3	ВА		
Current (Source / Sink)	Low	5	5 A	5 A	
Power	45 W per channel			150 W	



Features and benefits

- Source or sink up to I50 W with 2-quadrant operation
- Dual channel and dual range operation (BCS6401 only)
- Perform battery charge, discharge, cycling, and simulation tests
- Bidirectional capabilities in battery mode to simulate a rechargeable battery
- Sink current up to 5 A
- Bipolar output
- \blacksquare Variable output impedance $0~\Omega$ to $1~\Omega$
- Fast load recovery time < 30 µs to minimize overshoot
- Linear regulation with low noise < 3 mVpp
- High 100 nA current readback resolution
- List programming: Save 20 list mode programs with up to 30 steps each into internal memory
- Internal storage for 20 user-configurable battery charge and simulation profiles with up to 40 steps each
- 4.3-inch color TFT display
- Rear panel digital voltmeter (DVM)
- Rear output terminals with remote sense
- Min, max, mean, and peak statistics
- USB (USBTMC-compliant) and LAN interfaces supporting SCPI commands
- Overvoltage (OVP), overcurrent (OCP), overtemperature (OTP) protection, and key-lock function

Applications

The BCS Series' charge/discharge and simulation features help accelerate battery design and development of portable electronic devices with application areas including:

- Cell phones, tablets, wearable devices, and other IoT devices
- Chargers and charger circuitry
- DC-DC converters

Operation Highlights

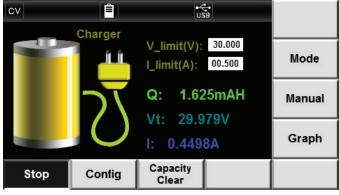
The BCS Series features two main operating modes: Source and Battery. In source mode, the instrument operates as a conventional DC power supply, whereas battery mode provides battery charge, discharge, and simulation capabilities. These two operating modes are enhanced with additional features including list programming for generating test sequences, graphical data logging, and math functions.

Battery charge

Both models are well suited for charging batteries and feature a configurable output-off state to prevent drain of connected batteries when charging is complete. Setting the output-off state to Relay off internally disconnects the power supply output using a built-in relay which provides an isolation impedance > I G Ω . Other output-off states include high impedance, normal, and zero.



BCS6401 Battery Charge Set Up



BCS6402 Battery Charge Set Up

Set a variety of battery charge parameters and stop conditions to protect the power supply and the battery.

Charge stop conditions:


- · Voltage shut off
- Current shut off
- Capacity shut off (mAh)

Charge parameters:

- Charge voltage limit (Vset)
- Charge current limit (Iset)

Battery discharge

In battery discharge mode, the BCS6401 and BCS6402 act as a load to discharge batteries typically found in portable electronic devices.

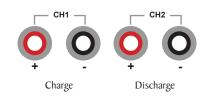


BCS6402 Discharge Set Up

- Set discharge voltage and discharge current
- Battery capacity is monitored and displayed during the discharge test

Dual-channel model special application

Battery test and evaluation practices typically involve the repeated charging and discharging of batteries also known as charge-discharge cycle testing. The dual channel BCS640I is well suited to perform charge-discharge tests by setting CHI to charge a battery and CH2 to discharge another battery simultaneously.



Operation highlights (cont.)

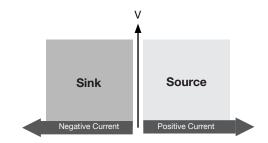
Battery simulation

Rather than having to rely on the uncertainty and variables of a physical battery, the BCS Series can simulate the output of a physical battery where internal resistance (IR) can be adjusted from $0~\Omega$ to $1~\Omega$ with $1~m\Omega$ resolution. This feature is especially useful for testing battery powered devices at various combinations of battery charge states, voltages, and internal resistance levels. Having control over these battery parameters offers repeatable results and allows users to jump directly to different battery charge states and conditions.

During battery simulation, the BCS6402 displays the following battery parameters:



- Capacity in percent %(Soc)
- · Capacity in mAh (Q)
- Battery internal resistance (Res)
- Open-circuit voltage (Voc)
- Terminal voltage (Vt)
- Charge / discharge current (I)

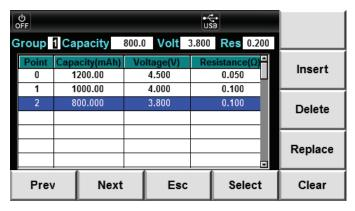


Both models are capable of sourcing power or sinking power in battery simulation mode.

Sink up to 5 A of current continuously and power up to 45 W per channel using the BCS6401 or up to 150 W with the BCS6402.

Battery simulation profiles

Battery simulation is based on a set of user-defined battery characteristic steps including capacity (mAh), voltage (V), and resistance (Ω).



- Create and edit simulation profiles from the front panel
- Save/recall a maximum of 20 battery simulation profiles with up to 40 steps each

Alternatively, battery test profiles can be created on a PC in spreadsheet format and imported using the front panel USB host port.

	Α	В	С	
1	Capacity	Voltage	Resistance	
2	1200	4.2	0.05	
3	1000	4.1	0.1	
4	500	3.8	0.2	
5	250	3.75	0.25	
6	100	3.7	0.3	



Save battery simulation profiles as a .CSV file for import $% \left(1\right) =\left(1\right) \left(1\right) \left$

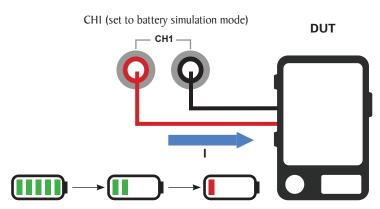
Applications

Battery simulation application

Evaluate your device under test (DUT) in its different operating conditions by monitoring both the device and simulated battery under various charge states. For example, monitor small current changes when the device is active or in sleep mode with 100 nA resolution.

When connected to the DUT's battery terminals the BCS Series provides repeatable battery simulation features:

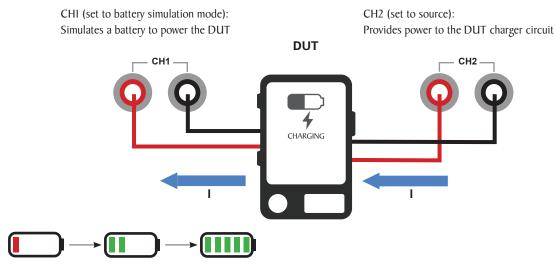
- Jump directly to specific charge states to verify device performance from fully charged to low-battery scenarios.
- Monitor DUT behavior at various simulated battery internal resistance (IR) levels.
- Eliminates the need for a physical battery where SoC, exact battery voltage, and battery internal resistance conditions are not easily controlled.



The simulated battery SOC is decreasing

Charge circuit testing application

Bidirectional capabilities in battery simulation mode allow the BCS Series to absorb power and simulate a rechargeable battery. This is useful for verifying the DUT's charger circuit performance.



The simulated battery SOC is increasing as the DUT is being charged

Additional features

Fully equipped DC power supply

Using the Source function, the BCS Series operates as a precision single-channel or dual-channel DC power supply with low noise characteristics and adjustable 0 Ω to 1 Ω output impedance. Display and monitor up to 12 parameters simultaneously including current at up to 100 nA resolution and secondary voltage measurements using the rear panel DVM.

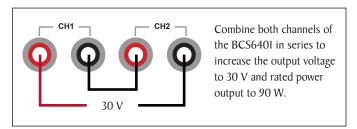


BCS6401 dual channel view



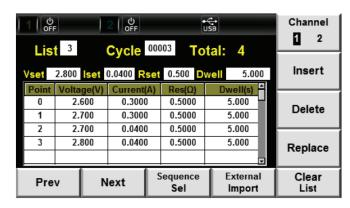
BCS6401 single channel view

Other measurement parameters include min/max voltage and current, Vrms/Irms, and power. The source function also enables quick output of negative voltages down to -15 V using the BCS6401 or to -30 V with the BCS6402.



List programming

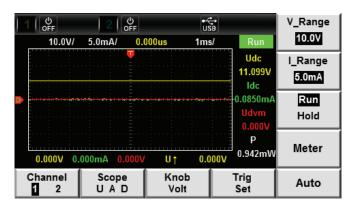
Set up and execute complex test sequences from the front panel with programmable voltage, current, output resistance, and dwell time.



- Save up to 20 user-defined list mode programs to internal memory with up to 30 steps each
- Set a list program to repeat up to 65,535 times
- Run multiple user-defined list programs in sequence

Graph display mode

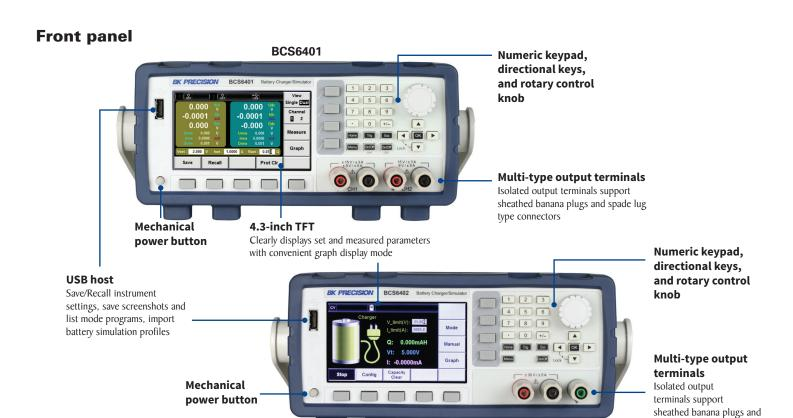
Visually monitor voltage, current, and power measurements with the graph display mode. Oscilloscope-like triggering capabilities include configurable trigger slope, level, and delays.




Data logging

Voltage and current measurements stored in the buffer can be exported to a USB flash drive in .txt format.

- Configurable buffer size up to 1,024 measurements
- Buffer statistics including min, max, mean



Rear panel



BCS6402

spade lug type connectors

Specifications

Note: All specifications apply to the unit after a temperature stabilization time of 15 minutes over an ambient temperature range of 23 °C \pm 5 °C. Specifications are valid for single unit operation only.

Model		BCS6401			BCS6402		
Cha	nnels		2		I		
			CHI CH2				
Voltage		High	± 15 V	0 to 15 V	± 30 V		
		Low	± 9 V	0 to 9 V			
			3	A			
Max Source	/ Sink Current	High 3 A Low 5 A		A	5 A		
Po	Power		per channel, up to	90 W combined	I50 W		
Variable Outp	out Impedance			0 to 1 S	Ω		
Load Regulation ±	(% output + offset)						
Vol	tage			≤ 0.01% +	2 mV		
Cur	rent			≤ 0.05% +	I mA		
Line Regulation ±	(% output + offset)						
Vol	tage			≤ 0.02% +	2 mV		
Cur	rent	≤ 0.05% + 1 mA					
Ripple and Noise (20 Hz to 20 MHz)						
Normal Mod	Normal Mode Voltage p-p		≤ 3 mV		≤ 4 mV		
Normal Mod	Normal Mode Voltage rms		≤ I mV				
Normal Mod	e Current rms	≤ I mA					
Programming Res	olution						
Vol	Voltage		I mV				
Cur	Current		0.1 mA				
Variable Outp	Variable Output Impedance		l mΩ				
Readback Resoluti	ion						
Vol	tage	I mV					
Current	5 A Range	0.1 mA					
Current	5 mA Range	100 nA					
Programming Acc	uracy ± (% output +	offset)					
Vol	tage	≤ 0.02% + 3 mV					
Cur	rent		$\leq 0.05\% + 2$	mA	$\leq 0.05\% + 3 \text{ mA}$		
Variable Output Impedance		$\leq 0.1\% + 3 \text{ m}\Omega$					
Readback Accurac	y ± (% output + offse	et)					
Voltage		≤ 0.02% + 2 mV			≤ 0.02% + 3 mV		
Current	5 A Range	≤ 0.05% + 0.2 mA		2 mA	≤ 0.05% + 3 mA		
5 mA Range (1)		≤ 0.05% + 2 µA					
Temperature Coeff	ficient ± (% output +	offset) /	°C				
Vol	tage	0.005% + 0.2 mV		mV	0.005% + 0.4 mV		
Cur	rrent	0.005% + 0.2 mA			0.01% + 0.2 mA		
Resis	stance	$0.02\% + 0.5 \text{ m}\Omega$					

Specifications (cont.)

Model		BCS6	401	BCS6402			
Output Respons	se Time ⁽²)					
Full load		≤ 500 µs		≤ I50 µs			
Rise Time Current	Voltage	No load	≤ 500 µs		≤ I50 µs		
	Current	Full load	Fast mode	≤ 150 µs	Fast mode	≤ 150 µs	
	Current	Full load	Normal mode	≤ 10 ms	Normal mode	≤ 10 ms	
E II T: V/II	Voltago	Full Load (3)	≤ 150 µs		≤ 50 µs		
Fall Time Voltag		No load	≤ I ms		≤ I50 µs ⁽⁴⁾		
Transient Respo	onse (5)						
	Time		≤ 50 µs		≤ 30 µs		
DVM							
Measu	rement Ra	nge	-20 V to	+20 V	-30 V to	+30 V	
Re	esolution		I mV				
A	Accuracy			0.02%	6 + 3 mV		
General							
Remote Sense Compensation		IV					
Command Response Time (6)		5 ms					
Power Factor		0.7 max.					
I/O Interfaces		USB (USBTMC-compliant) and LAN					
AC	Line Input	i	II0/220 VAC ± 10%, 47 Hz to 63 Hz				
Isolation (output to g	ground)	100 VDC max.				
Output Impedar		ntput-off state Normal	150 k	I50 kΩ 200 kΩ		Ω	
		ntput-off state Relay off	≥ I G9	$\Omega^{(7)}$	≥ I GΩ		
Protection Functions		ons	OVP/OCP/OTP/F protec		OVP/OCP/OTP		
Maximum I	Rated Inpu	t Power		50	00 VA		
Temperature Operation		32 °F to 104 °F (0 °C to 40 °C)					
Ratings		Storage	14 °F to 158 °F (-10 °C to 70 °C)				
Dimensions (W x H x D)		8.9" x 3.5" x 18.75" (226 x 88.2 x 476.26 mm)					
	Weight		19.85 lbs	19.85 lbs (9 kg) 17.64 lbs (8 kg)			
V	Varranty		3 Years				
Standa	rd Accesso	ories	Power cord & certificate of calibration				
Option	al Accesso	ories	Rack mount kit (RK2US)				

Regulatory Compliance		
Safety	Low Voltage Directive (LVD) 2014/35/EU, EN61010-1:2010	
Electromagnetic Compatibility	EMC Directive 2014/30/EU, EN61326-1:2013	

- (I) The current readback accuracy of the 5 mA range is measured in constant voltage mode.
- (2) From 10% to 90% or from 90% to 10% of total power excursion. Using positive output polarity.
- (3) Fall time at full load when output is disabled.
- (4) The set voltage will change to 0 V when the power supply output is 30 V.
- (5) Time for output voltage to recover within 50 mV for a load change 50-100% of full load. Output speed set to Fast.
- (6) Typical time required for output to begin to change following receipt of command data.
- (7) Relay off function only supported for CHI.

8 v091222 bkprecision.com

About B&K Precision

For more than 70 years, B&K Precision has provided reliable and value-priced test and measurement instruments worldwide.

Our headquarters in Yorba Linda, California houses our administrative and executive functions as well as sales and marketing, design, service, and repair. Our European customers are most familiar with B&K through our French subsidiary, Sefram. Engineers in Asia know us through our B+K Precision Taiwan operation. The independent service center in Singapore services customers in Singapore, Malaysia, Vietnam, and Indonesia.



Quality Management System

B&K Precision Corporation is an ISO9001 registered company employing traceable quality management practices for all processes including product development, service, and calibration.

ISO9001:2015

Certification body NSF-ISR Certificate number 6Z241-IS8

Video Library

View product overviews, demonstrations, and application videos in English, Spanish and Portuguese.

http://www.youtube.com/user/BKPrecisionVideos

Product Applications

Browse all of our supported product and mobile applications.

http://bkprecision.com/product-applications

